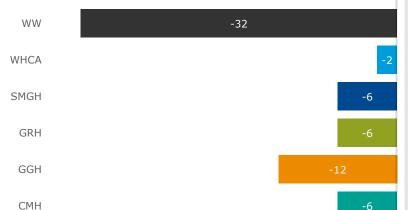
### Waterloo Wellington Hospital Capacity Report (Omicron Wave)

### **Beds Available and ED Activity**

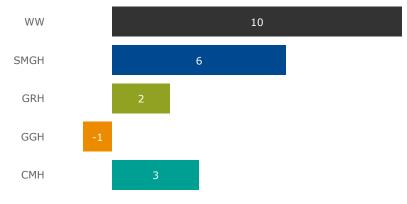
This section highlights available beds at a point in time to support patients presenting at our hospitals. Positive numbers suggest there are beds available to support patients. A negative number means that a hospital is full, and supporting patients waiting for admission from the ED.

<u>Reminder:</u> The total beds in our region has increased by 235, (nearly a third more for each hospital that was able to add beds). To support the recent Omicron surge further additional beds have been added.

# Available Med/Surg Beds (as of 9am) (1) Source: Hospital Reporting



# Available ICU Beds (as of 9am) (2) Source: Hospital Reporting



# COVID information • WW • WHCA • SMGH • GRH • GGH • CMH This section describes the number of patients requiring COVID care at our hospitals. COVID +ve Hospitalizations Source: MOH SAS 200 Omicron Sep 2021 Oct 2021 Nov 2021 Dec 2021 Jan 2022 Feb 2022

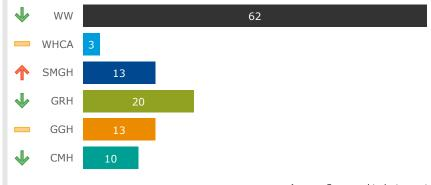
## WW COVID +ve Hospitalizations by Vaccination Status(%)



\* "Unvaccinated people currently have a 6-fold higher risk of being in the hospital and 12-fold higher risk of being in the ICU compared to people who received 2 or 3 doses of a COVID-19 vaccine."

- Ontario Science Table, Update on COVID-19 Projections, Feb 1, 2022

## Current COVID +ve Hospitalizations Source: Hospital Reporting



Arrows: Compared to last report

#### Implications of COVID for the workforce

Prevalence of COVID in the community is very high and across all sectors/organizations, and the workforce is being impacted. This section describes the number of staff impacted by COVID (COVID positive, and/or isolating at home due to high-risk contact). It does not reflect additional reasons staff may not be at work.

### Staff Impacted by COVID-19<sup>(3)</sup>

Source: Hospital Reporting

SMGH 38 of 1,647 GRH **76** of 4,300

WHCA **5** of 703

GGH 21 of 1,994

CMH 27 of 1,604 

- (1) Incl. open and staffed Med./Surg. beds net of admitted patients waiting in ED or in decant units.
- (2) ICU beds are those that are open and staffed.
- (3) Staff impacted by COVID (excluding work isolation and other reasons staff may be off)

Refresh Date: 02/25/2022 11:21